

Effective Jan 1, 2025



# ad sizes - broadsheet



DISPLAY & CLASSIFIED	LEGAL CLASSIFIED	
1 column <b>1.583"</b>	1 column <b>1.013"</b>	
2 column <b>3.291"</b>	2 column <b>2.152"</b>	
3 column <b>5.000"</b>	3 column <b>3.291"</b>	
4 column <b>6.708"</b>	4 column <b>4.430"</b>	
5 column <b>8.416"</b>	5 column <b>5.569"</b>	
6 column <b>10.125"</b>	6 column <b>6.708"</b>	
Double Truck <b>21.125"</b>	7 column <b>7.847"</b>	
	8 column <b>8.986"</b>	
	9 column <b>10.125"</b>	

# tabloid special products



# **INSIDE OUT**

1 column <b>1.75"</b>
2 column <b>3.625"</b>
3 column <b>5.5"</b>
4 column <b>7.375"</b>
5 column <b>9.25"</b>

# mechanical specs - print

For ads to be built, image file formats accepted for ad materials include: JPEG, PNG, TIF, EPS, AI. Please provide high resolution images. Images pulled from the internet or a Google image search will reproduce poorly in most cases. For ad copy, we accept Microsoft Office documents.


For camera-ready ads, the preferred file format is a press-ready PDF or EPS file with fonts converted to outlines and raster images in CMYK color format.

LINE SCREEN	DPI	TOTAL INK LIMIT
100	200	240

# Spadea..... 2 Files @ 10.125" x 20"

TABLOID CLASSIFIED - 7 COLUMNS

......2 Files @ 5" x 20"



Front Page Strip Ad..... 10.125" x 3"

Front Page Ad Note (Bleed) 3.25" x 2.63"

Front Page Ad Note (Trim) 3" x 2.38"

Front Page Ad Note (Live) 2.75" x 2.13"

Overline Ad......**10.125" x 2"** 

# preprint inserts

Sizes available

10.5" x 12" 8.5" x 11" 5.5" x 11" 8.5" x 7"



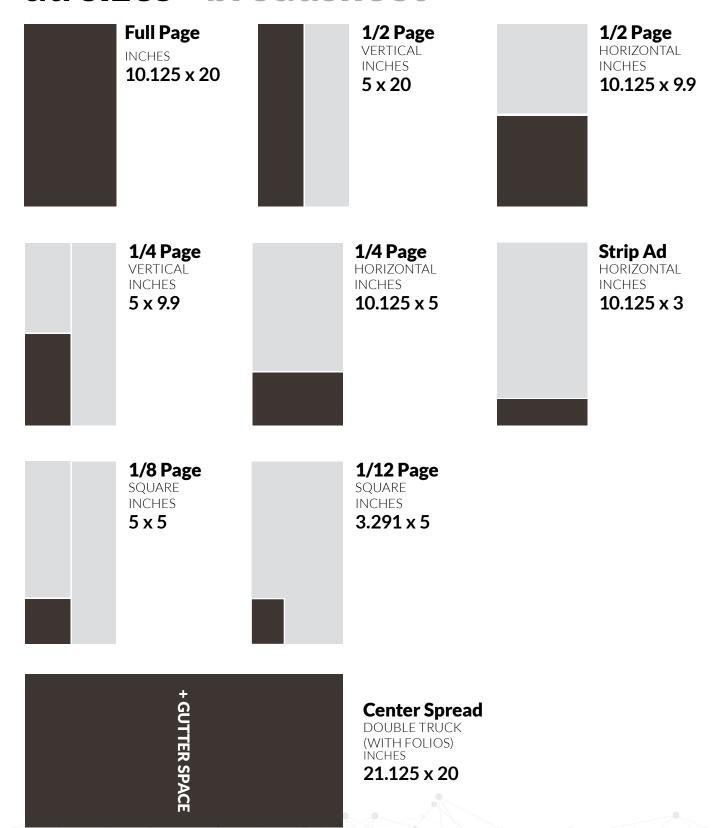








# ad sizes - broadsheet














# ad sizes - InsideOut - 5 column tab




**Full Page** INCHES 9.25 x 10



**1/2 Page** VERTICAL INCHES  $9.25 \times 5$ 



**1/4 Page** VERTICAL **INCHES** 3.625 x 6.5



**1/4 Page** HORIZONTAL INCHES 5.5 x 4.25




2 col x 3 HORIZONTAL **INCHES**  $3.625 \times 3$ 



2 col x 6 VERTICAL **INCHES** 3.625 x 6



 $4 \operatorname{col} x 3$ HORIZONTAL INCHES 7.375 x 3



2 col x 10 VERTICAL **INCHES** 3.625 x 10



COLOR IS CRUCIAI




# ad sizes - Gambit / Lagniappe / The Pearl



**Full Page** INCHES 9.221 x 9.999



**1/2 Page** VERTICAL **INCHES** 4.551 x 9.999



**1/2 Page** HORIZONTAL **INCHES** 9.221 x

4.937



**1/4 Page** VERTICAL **INCHES** 2.216 x 9.999



**1/4 Page SQUARE INCHES** 4.551 x 4.937



**1/8 Page** HORIZONTAL **INCHES** 4.551 x 2.406



**1/8 Page** VERTICAL **INCHES** 2.216 x 4.937



**1/16 Page** SQUARE **INCHES** 2.216 x 2.406



**Center Spread** DOUBLE TRUCK INCHES 19.5 x 9.999

# print specifications - color settings

# downloading ink settings

- Visit: https://www.theadvocate.com/site/ink settings advocate.html (link is clickable here)
- 2. Download the custom ink settings for all our newsprint publications (.csf file) to your desktop or a folder for later use.
- (Adobe Software) In the top menu bar, click **Edit > Color Settings** (steps are the same for Photoshop and InDesign).
- Click load and navigate to the location of your file and click open; then click OK.
- Click Edit > Assign Profile. 5.
- In **Photoshop**: choose the middle option for "Working CMYK: GambitInkSettings"; click OK. 6.
- In InDesign: choose the middle option for RGB Profile "Assign current working space: sRGB IEC61966-2.1" for CMYK Profile choose "Assign current working space: GambitInkSettings." Click OK.
- Create a new file using the file sizes provided.
- Design your ad.

# things to keep in mind while designing

- Only CMYK or Grayscale color range files are accepted (Pantone, Spot and RGB will be converted accordingly)
- No rich black for text For black text, only use 100% black (no rich black)
- All text is at least 8 points in size If your text is not 100% black and is on top of any color but white (referred to as knock-out text), it must be at least 12 points and bold without any thin strokes or serifs. Avoid any ornate script fonts especially in knock-out
- Your files are flattened Make sure when placing logos and images used are flattened files. Do not place layered logos or images. Design your ad.

# exporting your ad

- Be sure to **name your files clearly** including the client name and date:
  - Good: HarrysShop\_6-13-15.pdf
  - Bad: 0942523AXD-Advocate.pdf
- If your ad was made in Photoshop only save the document as a .psd, then flatten it, then save it as a Photoshop PDF (make sure "Embeded Color Profile: GambitInkSettings" is checked at the bottom). Don't overwrite your original layered file. Saving it as a different file will keep your original file unflattened in case more changes need to be made. High quality photoshop JPEGS are also accepted.
- If your ad was made in both Photoshop and InDesign Save your photoshop documents, relink any files in InDesign. Make sure text is 100% Black with no other colors, convert text to outlines and export using File > Adobe PDF Presets > [PDF/X-1a:2001]... and submit your ad. (Remember to un-outline your font before you save your file so the text will still be editable if there are any typos.)













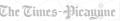
# deadlines - print

EFFECTIVE JANUARY 1, 2025

PUBLICATION Monday Daily BR, NO, ACA Classified	SPACE RESERVATION Thursday @ 5 pm Thursday @ 3 pm	CREATIVE MATERIALS Friday @ noon Friday @ noon	AD RELEASE Friday @ 5 pm Friday @ 5 pm
<b>Tuesday Daily</b> BR, ACA Classified NO Classified	Friday @ 5 pm Friday @ 5 pm Friday @ 5 pm	Monday @ noon Friday @ 5 pm Friday @ 5 pm	<b>Mon @ 5 pm</b> Mon @ 5 pm Mon @ 5 pm
Wednesday Daily BR, ACA Classified NO Classified Living BR Living NO Living ACA	Monday @ 5 pm Friday @ 3 pm Friday @ 3 pm Friday @ 5 pm Friday @ 5 pm Friday @ 5 pm	Tuesday @ noon Monday @ noon Monday @ noon Monday @ noon Monday @ noon Monday @ noon	Tuesday @ 5 pm Monday @ 5 pm
Thursday Daily BR, ACA Classified NO Classified Lagniappe Living BR Living NO Living ACA	Tuesday @ 5 pm Monday @ 3 pm Monday @ 3 pm Monday @ 11 am Monday @ 5 pm Monday @ 5 pm Monday @ 5 pm	Wednesday @ noon Tuesday @ noon Tuesday @ noon Tuesday @ 10 am Tuesday @ noon Tuesday @ noon Tuesday @ noon	Wednesday @ 5 pm Tues @ 5 pm Tues @ 5 pm Tues @ 3 pm Tues @ 5 pm Tues @ 5 pm Tues @ 5 pm Tues @ 5 pm
Friday Daily BR, ACA Classified NO Classified Living BR Living NO Living ACA	Wednesday @ 5 pm Monday @ 3 pm Monday @ 3 pm Monday @ noon Monday @ noon Monday @ noon	Thursday @ noon Tuesday @ noon	Thursday @ 5 pm Tuesday @ 5 pm
Saturday Daily BR, ACA Classified NO Classified Living BR Inside/Out NO Living ACA	Thursday @ 5 pm Wednesday @ 3 pm	Friday @ noon Thursday @ noon	Friday @ 5 pm Thursday @ 5 pm
Sunday Daily BR, ACA Classifieds, Homes NO Classifieds, Homes Living & Business and Pre-Run A Baton Rouge Spotlight - Select Distribution	Wednesday @ 5 pm Wednesday @ 3 pm Wednesday @ 3 pm Wednesday @ 5 pm Friday @ noon	Friday @ noon Thursday @ noon Thursday @ noon Thursday @ noon Monday @ noon	Friday @ 4 pm Thursday @ 5 pm Thursday @ 5 pm Thursday @ 5 pm Monday @ 5 pm
Weekly Newspapers (NOLA & BR Wed) New Orleans Baton Rouge - Southeast, Southside, Mid City Baton Rouge - Livingston, Ascension Baton Rouge - Zachary Plainsman, St. Francisville Democrat, Clinton Watchman)	Thursday @ 2 pm Monday @ 2 pm Thursday @ 2 pm Thursday @ 2 pm	Friday @ noon Tuesday @ noon Friday @ noon Friday @ 5 pm	Friday @ 5 pm Tuesday @ 5 pm Friday @ 5 pm Monday @ 5 pm
Gambit	Monday @ 5 pm	Wednesday @ 5 pm	Thursday @ 5 pm

The Creative Materials deadline is for both camera ready ads or ad materials for ads to be built by our creative team to be received by.















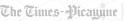
# preprints - packaging requirements

- 1. SUPPLEMENT SIZE Preprinted supplements must be at least 5" x 7" and not larger than 10.5" x 12"
- 2. PAPER WEIGHT Minimum 30 lb. stock Tabloid; Minimum 60 lb. stock Single Sheet
- **3. SKIDS** Skids must be solid base with solid runners. Skid top should be wood and must conform in size to skid base. Deck must be covered in cardboard before loading to prevent curling. Shrink-wrapped skids must have protective corners to prevent crimping.
- 4. **STACKING** Supplements must be brick stacked in convenient lifts (6" 12") well jogged with no turns. Supplements should be stacked so that most folded edges are turned toward the center of the skid. Cardboard tie sheets must be used between each tier and on top to prevent distortion. Supplements must be recessed a minimum of 1/2" from the skid edge (all sides) to prevent crimping. DO NOT tie supplements together in bundles. Skids must not exceed 5 1/2 feet in height, must contain the same number of copies (except for the last), and must contain a skid tag indicating product and number of copies.
- 5. **DELIVERY** The shipping and receiving dock hours are 7:00 a.m. to 2:00 p.m., Monday through Friday. Deliveries cannot be accepted outside of those times. The Times-Picayune, Baton Rouge Advocate and Acadiana Advocate daily and Sunday paper deadline is 11 business days prior to run date. Baton Rouge community papers (Zachary Plainsman, Mid-City, Southside, Southeast, Ascension and Livingston-Tangipahoa), New Orleans community papers (Crescent City, West Bank, East Jefferson and St. Tammany) are 9 business days prior. All inserts should be broken out and labeled according to edition. Earlier deadlines apply for holidays. Contact your sales representative for details. A proper bill of lading must accompany all shipments and should indicate (1) Advertiser, (2) # of skids and (3) # of copies. Supplements must be shipped prepaid to:

# The Advocate 10715 Rieger Road, Baton Rouge, LA 70809 Phone: 225-377-7065 or 225-377-7063

Earlier deadlines apply for holidays. Call for details.













# digital specifications

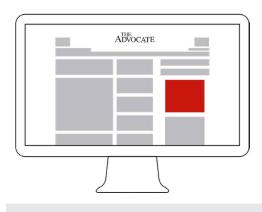


# LEADERBOARD (desktop only)

### 728 × 90 pixels

- Animated or Static
- File size under 100 KB
- Accepted file format: jpg, png, gif
- Third-party ad tags are accepted

# **CLICK HERE FOR EXAMPLE**

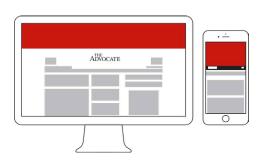


### **RECTANGLE**

### 300 × 250 pixels

- Animated or Static
- File size under 100 KB
- Accepted file format: jpg, png, gif
- Third-party ad tags are accepted

## **CLICK HERE FOR EXAMPLE**



# **REVEAL DESKTOP**

### 1920 × 600 pixels

- Animated, video (optional) or static
- Max File size: 150k
- Can include up to three images
- File format: jpg, png, YouTube
- Max video length: 15-30 seconds
- Max of one video
- Max of one URL clickthrough
- Third-party ad tags not accepted

# **MOBILE**

# 640 x 360 pixels

- Static only
- Max File size: 80k
- File format: jpg, png
- Third-party ad tags not accepted

## **CLICK HERE FOR EXAMPLE**















# digital specifications



# **SUPER BILLBOARD DESKTOP**


# 970 x 250 pixels

- Static
- File size under 100 KB
- Accepted file formats: jpg, png
- Third-party ad tags not accepted

## **MOBILE**

## 320 x 100 pixels

- Static
- File size under 40 KB
- Accepted file formats: jpg, png
- Third-party ad tags not accepted



### **MOBILE BANNER**

### $320 \times 50$

- Animated or Static
- File size under 100 KB
- Accepted file format: jpg, png, gif
- Third-party ad tags are accepted

**CLICK HERE FOR EXAMPLE** 







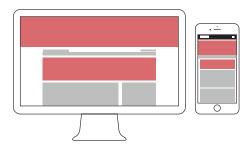








# digital specifications



# **TAKEOVER REVEAL & SUPER BILLBOARD**

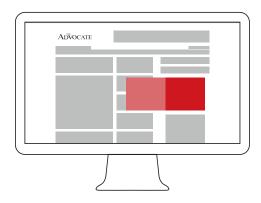
## 1920 x600 and 970 x 250 pixels

- Static
- File size under 100 KB
- Accepted file formats: jpg, png
- Third-party ad tags not accepted

#### **MOBILE**

# 640 x 360 and 320 x 100 pixels

- Static
- File size under 40 KB
- Accepted file formats: jpg, png
- Third-party ad tags not accepted



# **EXPANDABLE VIDEO (desktop only)**

# 300 x 250 pixels expands to 600 x 250 pixels

- Need static 300x250 (JPG or PNG) File size under 100 KB
- Need original video file
- Need logo
- Need Clickthrough URL
- Need URLS for Social Media Channels (Optional)
- Third-party ad tags not accepted

## **CLICK HERE FOR EXAMPLE**



# **BOTTOM BAR DESKTOP**

### 1170 x 50 pixels

- Static
- File size under 100 KB
- Accepted file formats: jpg, png
- Third-party ad tags not accepted

### **MOBILE**

# 480 × 50 pixels

- Static
- File size under 40 KB
- Accepted file formats: jpg, png
- Third-party ad tags not accepted

**CLICK HERE FOR EXAMPLE** 















# out-of-home specifications

# **ALL DIMENSIONS IN PIXELS**

## PLEASE CONTACT YOUR SALES REPRESENTATIVE ON VIDEO OPTIONS

#### **Educational Institutions**

- 1080x1920
- 1280x720
- 1920x1080

#### **Bars**

- 1080x1920
- 1280x720
- 1366x768
- 1920x1080
- 720x480

#### **Casual Dining Venues**

- 1080x1920
- 1280x720
- 1366x768
- 1920x1080
- 720x480

#### **Golf Carts**

• 640x360

#### Hotels

• 1920x1080

#### **Movie Theaters**

• 1080x1920

#### **Entertainment - Recreational**

- 1366x768
- 720x480

#### **Entertainment - Sports**

- 1080x1920
- 1920x1080

#### **Entertainment - Sports**

- 1080x1920
- 1920x1080

#### **Outdoor Billboards**

- 1400 x 400
- 1920 x 1080
- 256 x 192
- 320 x 144
- 320 x 160
- 336 x 128
- 336 x 160
- 368 x 176
- 384 x 144
- 384 x 216
- 400 x 160
- 414 x 198
- 432 x 144
- 464 x 144
- 480 x 112
- 480 x 216496 x 160
- 528 x 144
- 528 x 160
- 544 x 144
- 544 x 160
- 560 x 144
- 576 x 216
- 612 x 162
- 624 x 176
- 630 x 162
- 630 x 180
- 640 x 180
- 640 x 192
- 660 x 180
- 704 x 192
- 720 x 208
- 752 x 208
- 760 x 180
- 840 x 400











ADVOCATI

PEAR

# out-of-home specifications

# ALL DIMENSIONS IN PIXELS PLEASE CONTACT YOUR SALES REPRESENTATIVE ON VIDEO OPTIONS

### Outdoor Billboards - Highway

- 1000 x 625
- 1400 x 400
- 1600 x 400
- 840 x 400

### Outdoor Billboards - Spectacular

• 1920x1080

### Point of Care - Doctors' Offices

- 1080x1920
- 1280x720
- 1360x768
- 1366x768
- 1920x1080

#### Point of Care - Hospital

• 1920x1080

### Point of Care - Veterinary Office

- 1280x720
- 1360x768
- 1920x1080

### Retail

- 1280x720
- 1920x1080
- 208x720
- 720x208

### Retail - Convenience Store

- 1280x960
- 1920x1080

### **Retail - Gas Stations**

1280x960

#### Retail - Grocery

- 1080x1920
- 1280x960
- 1920x1080
- 728x90

### **Retail - Liquor Stores**

• 1920x1080

#### Retail - Malls

• 1080x1920

#### **Retail - Pharmacies**

- 1920x1080
- 728x90
- 970x90

# Transit - Airports - Baggage Claim

- 1080x1920
- 1920x1080



